

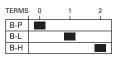
auto electrical parts

Technical Information Sheet

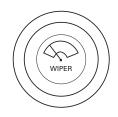
Part No. 0-646-50

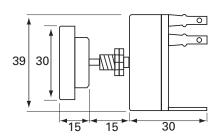
Wiper switch on/on/on, for 2 speed and self park wipers. 6.3mm blade terminals, 11mm diameter panel hole. 10 amps at 12 volt dc rating.

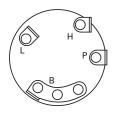




Technical Drawing (not to scale)







Specification

Type
DC current rating
Terminals
Panel cut out
Panel thickness
Dimensions
Weight

Wiper switch 10 amps at 12 volts dc Brass 6.3mm lucar blade 11mm 5mm max See diagram 25g

The information contained in this document is correct to the best of our knowledge at the time of printing. However, specifications may change at any time without notice.



Tel: +44 (0)1255 555200 Fax: +44 (0)1255 555222

Web: www.durite.co.uk

E-mail: sales@durite.co.uk